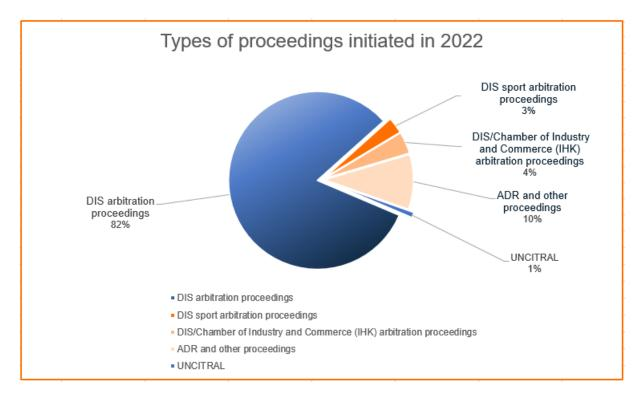
Statistics 2022

1. Proceedings Initiated in 2022

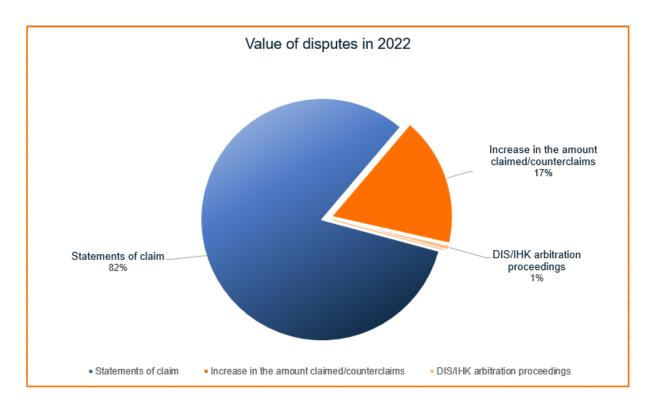


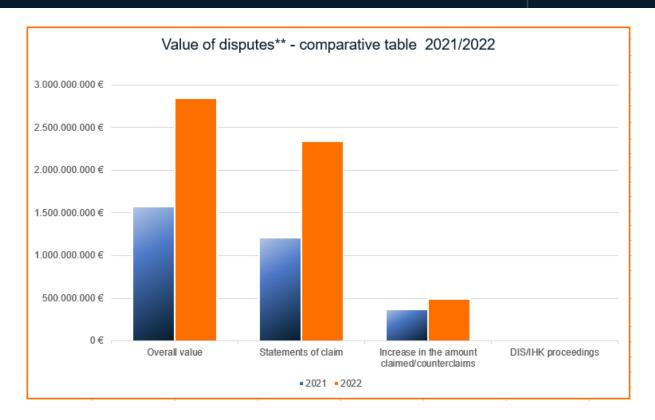
| Types of pro | ceedings | 2021 | 2022 | |
|---|-------------------------------------|------|------|----|
| Total number of DIS proceedings | | 133 | 164 | |
| DIS Arbitration Rules | | 110 | 135 | |
| | of which 1998 DIS Arbitration Rules | | | 1 |
| | of which with Annex 4 | | | 6 |
| | of which with Annex 5 | | | 19 |
| | of which with Annexes 4+5 | | | 0 |
| | relating to Packaging Law | | | 1 |
| DIS/Chambers of Industry and Commerce (IHK) arbitration proceedings | | 13 | 6 | |
| | of which IHK Stuttgart | | | 1 |
| | of which IHK München und Oberbayern | | | 4 |
| | of which IHK Frankfurt am Main | | | 1 |
| 2016 DIS Sport Arbitration Rules | | 2 | 5 | |

www.disarb.org

| subtotal of arbitration proceedings | 125 | 146 | |
|--|-----|-----|--|
| conciliation | 0 | 6 | |
| mediation | 5 | 7 | |
| adjudication | 0 | 0 | |
| expert determination | 1 | 1 | |
| subtotal ADR proceedings | 6 | 14 | |
| other proceedings (ad hoc Appointing Authority) | 2 | 3 | |
| UNCITRAL | 0 | 1 | |

2. Arbitration Proceedings – Value of Disputes in 2022*





| | 2021 | 2022 |
|--|-----------------|-----------------|
| Value of disputes** | 1.572.579.129 € | 2.847.764.101 € |
| of which DIS arbitration proceedings (statements of claim) | 1.205.970.764 € | 2.336.506.536 € |
| of which DIS arbitration proceedings (increase in the amount claimed/counter-claims) | 365.628.658 € | 493.342.351 € |
| of which DIS/IHK arbitration proceedings | 979.708 € | 17.915.214 € |

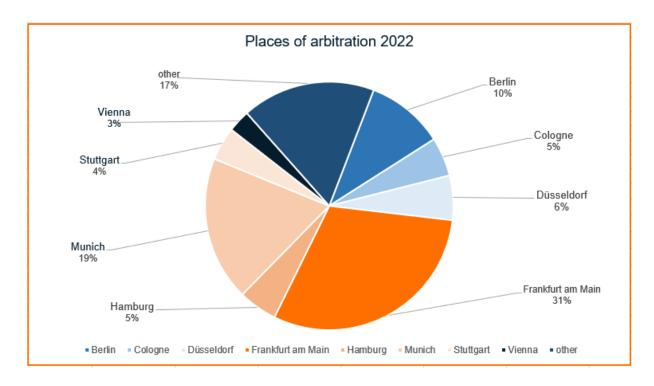
| Value of disputes | 2021 | 2022 |
|-------------------|---------------|---------------|
| lowest | 1.000 € | 3.000 € |
| highest | 151.054.173 € | 441.119.584 € |

^{*} Based on the number of arbitration proceedings, but not including sport arbitration proceedings (123 proceedings 2021/141 proceedings in 2022).

3

^{**} Taking into account the value of arbitration proceedings (DIS/IHK) commenced in the relevant year only, as well as the increase in the amount claimed and counter-claims filed during the relevant year (irrespective of when the arbitration proceedings were initiated). Accordingly, this is not the total value of all arbitration proceedings pending in the relevant year.

3. Arbitration Proceedings - Places of Arbitration 2022*

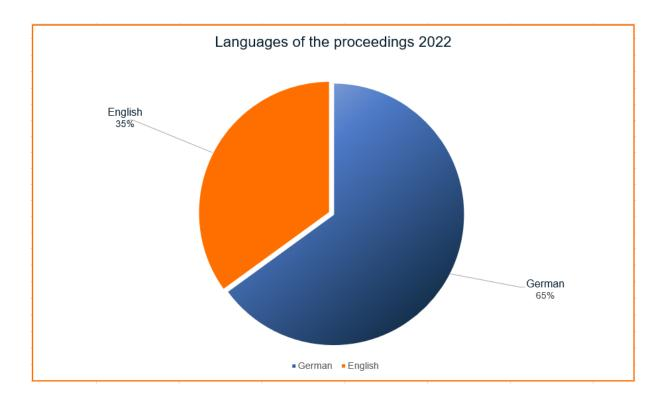


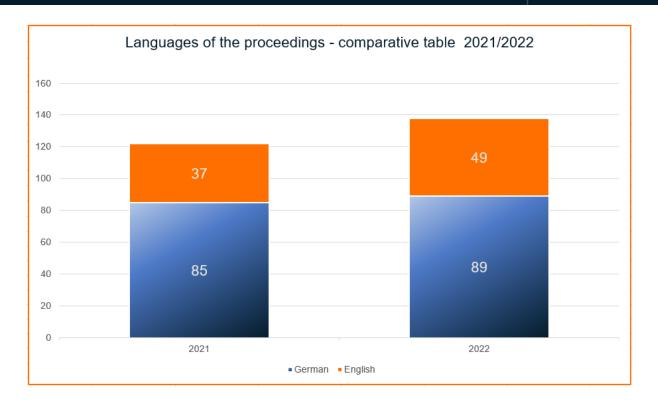
| In | Germany | | Abroad | |
|-------------------|-----------------|-------------|--------|-----------------|
| City | Number of cases | Country | City | Number of cases |
| Bad Salzuflen | 1 | Switzerland | Geneva | 1 |
| Berlin | 14 | Austria | Vienna | 4 |
| Bochum | 1 | | | |
| Bonn | 3 | | | |
| Bremen | 2 | | | |
| Bremerhaven | 1 | | | |
| Celle | 1 | | | |
| Dresden | 1 | | | |
| Düsseldorf | 8 | | | |
| Essen | 1 | | | |
| Frankfurt am Main | 42 | | | |
| Grünwald | 1 | | | |
| Hamburg | 7 | | | |
| Hannover | 2 | | | |
| Cologne | 7 | | | |
| Mannheim | 1 | | | |
| Munich | 26 | | | |
| Nürnberg | 1 | | | |
| Oldenburg | 1 | | | |
| Regensburg | 3 | | | |

| Saarbrücken | 1 | | |
|-------------|-----|--|---|
| Siegen | 1 | | |
| Stuttgart | 6 | | |
| Warendorf | 1 | | |
| total | 133 | | 5 |

^{*} Based on the number of arbitration proceedings with agreed or fixed places of arbitration, but not including sport arbitration proceedings (141 proceedings in total). In three cases, the place of arbitration is yet to be determined.

4. Arbitration Proceedings – Language of the Proceedings 2022*

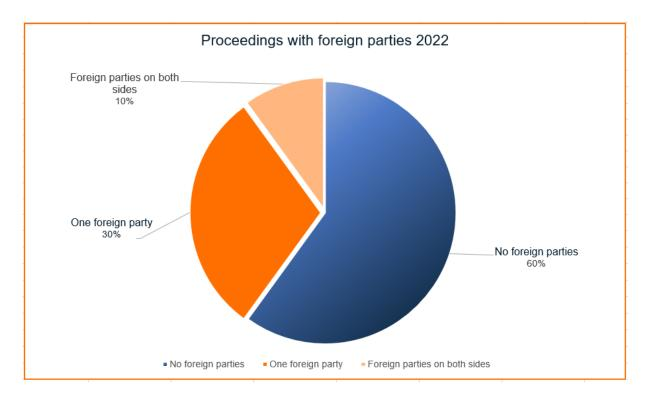


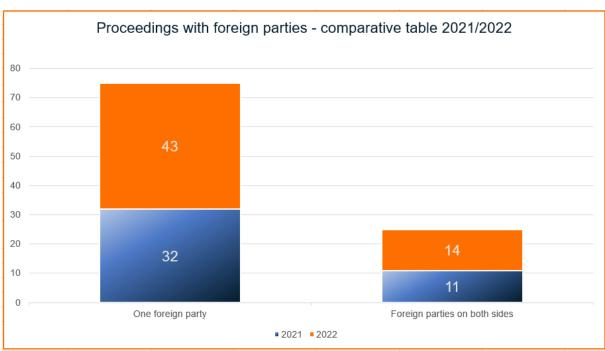


| Languages of the proceedings | 2021 | 2022 |
|------------------------------|----------|----------|
| English | 37 (30%) | 49 (35%) |
| German | 85 (70%) | 89 (65%) |

^{* *} Based on the number of arbitration proceedings, but not including sport arbitration proceedings (141 proceedings). In three cases, the Language of the proceeding is yet to be determined.

5. Arbitration Proceedings – Involvement of Foreign Parties 2022*





| Proceedings with foreign parties | 2021 | 2022 |
|---|----------|----------|
| Total | 43 (35%) | 57 (40%) |
| of which arbitration proceedings with one foreign party | 32 | 43 |
| of which arbitration proceedings with foreign parties on both sides | 11 | 14 |

^{* *} Based on the number of arbitration proceedings, but not including sport arbitration proceedings (123 proceedings in 2021/141 proceedings in 2022).

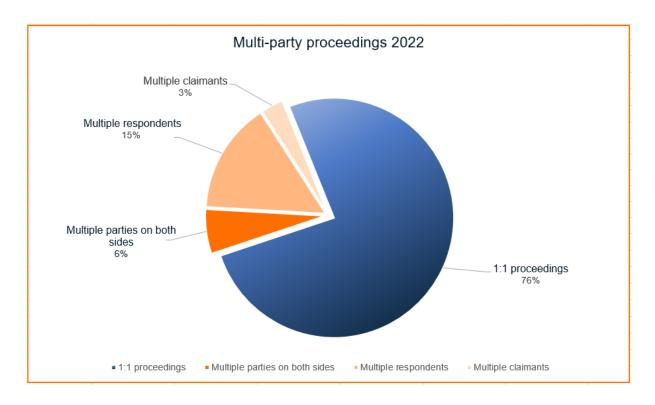
6. Arbitration Proceedings - Represented Countries 2021/2022*

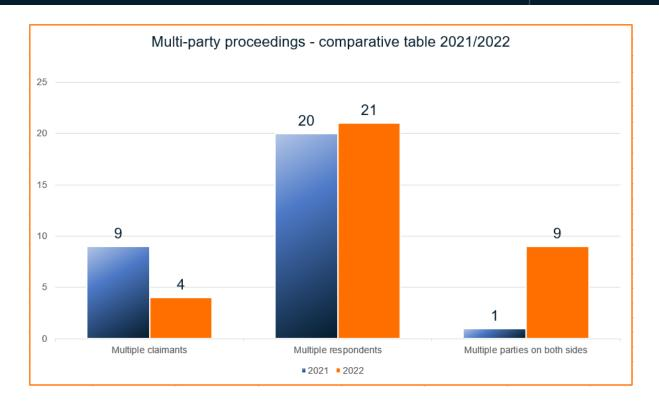
| | 2021 | 2022 |
|---------------------------------|------|------|
| Number of countries represented | 54 | 84 |
| Albania | - | 1 |
| Australians | - | 1 |
| Austria | 4 | 4 |
| Bahamas | - | 1 |
| Belgium | 3 | 2 |
| Bulgaria | - | 1 |
| Canada | - | 1 |
| China | 2 | 7 |
| Denmark | 3 | - |
| Egypt | - | - |
| France | - | 4 |
| Great Britain | 4 | 7 |
| Hong Kong | - | 2 |
| Italy | 1 | 3 |
| Japan | 1 | 2 |
| Kenya | - | 1 |
| Latvia | - | 1 |
| Lebanon | - | 1 |
| Liechtenstein | 2 | 7 |
| Luxembourg | 5 | 3 |
| Malaysia | - | 1 |
| Mexico | - | 1 |
| Morocco | - | 1 |
| Netherlands | 10 | 9 |
| Pakistan | - | 1 |
| Poland | 1 | 2 |

| Qatar | - | 1 |
|--------------------------|---|---|
| Romania | - | 1 |
| Russia | - | 4 |
| Singapore | - | 1 |
| Slovenia | 1 | - |
| Spain | 1 | 1 |
| Sweden | 2 | 1 |
| Switzerland | 3 | 2 |
| Taiwan | 2 | 1 |
| Turkey | 1 | - |
| Ukraine | 1 | 1 |
| United Arab Emirates | - | 2 |
| United States of America | 7 | 5 |

^{*} Based on the number of arbitration proceedings, but not including sport arbitration proceedings (123 proceedings in 2021/141 proceedings in 2022).

7. Arbitration Proceedings - Multi-Party Proceedings 2022*



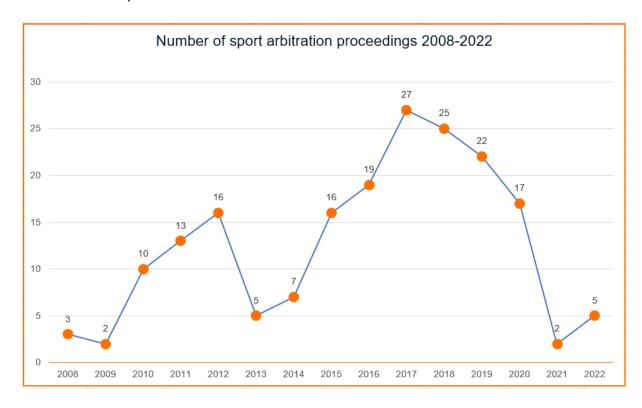


| Multi-party proceedings | 2021 | 2022 |
|---|------------|------------|
| Total | 30 (24,4%) | 34 (24,1%) |
| of which multiple claimants | 9 | 4 |
| of which multiple respondents | 20 | 21 |
| of which multiple parties on both sides | 1 | 9 |

^{*} Based on the number of arbitration proceedings, but not including sport arbitration proceedings (123 proceedings in 2021/141 proceedings in 2022).

8. Sport Arbitration Proceedings

Dynamic development of the case load since the establishment of the German Court of Arbitration for Sport in 2008



The German Court of Arbitration decides as Arbitration Court for the first instance, the appellate instance and about submissions for interim relief

| Instances of sport arbitration proceedings | 2021 | 2022 |
|--|------|------|
| Total | 2 | 5 |
| of which 1st instance | 2 | 4 |
| of which appellate instance | - | 1 |
| of which interim relief | - | - |

Types of the subject matter

| Types of the subject matter | 2021 | 2022 |
|--|------|------|
| Total | 2 | 5 |
| of which anti-doping-disputes | - | 5 |
| of which general sports-related disputes | 2 | - |

Applications for financial aid 2022 (as introduced by 2016 DIS Sport Arbitration Rules) took place in three proceedings.